# Air Vantage

## Key features:

- Dual-purpose capabilities
- True point source radiation
- Optimised dispersion control
- Low resonance fibreglass composite construction
- Visually striking appearance

#### Applications:

- High impact nightclubs
- DJ monitoring



Use the Air Vantage as a stand-alone mid-top with low frequency enclosures in a main club system, or as a DJ monitor when paired with the Sub Vantage. True point source transmission, a linear frequency response, and very high SPLs with minimum fatigue are just some of its benefits.

## Specifications

Frequency Response 140 Hz - 20 kHz ±3 dB

Efficiency¹ 100 dB 1W/1m

Crossover Points 1.6 kHz passive

 $\begin{array}{ll} \mbox{Nominal Impedance} & \mbox{8} \ \Omega \\ \mbox{Power Handling$^2$} & \mbox{500 W AES} \end{array}$ 

Maximum Output<sup>3</sup> 127 dB cont : 133 dB peak Driver Configuration  $1 \times 12^{\circ} - 1 \times 1.5^{\circ}$  coaxial

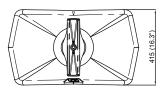
Dispersion 70°H x 40°V

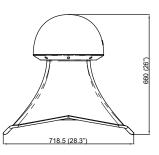
Connectors 1 x 4-pole speakON™ NL4

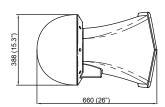
Weight 23.5 kg (51.8 lbs)
Enclosure Smooth cellulose

Mounting Tilt adjustable mount (optional)

Colour Custom colours available upon request











 $<sup>^{\</sup>rm 1}$  Measured in half space  $^{\rm 2}$  AES2 - 1984 compliant  $^{\rm 3}$  Calculated

## Air Vantage

### Architectural specification

The loudspeaker shall be a passive, two-way system consisting of one high power 12" (304.8 mm) horn loaded low frequency (LF) transducer and 1.5" (25 mm) exit co-axial high frequency (HF) compression driver mounted in a high precision waveguide within an aesthetically designed enclosure.

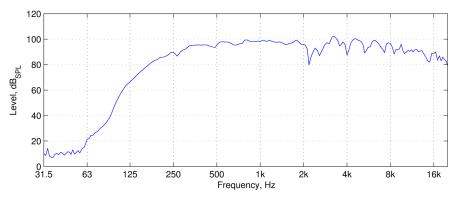
The co-axial transducer shall be constructed on a cast aluminium frame, with the low frequency transducer consisting of a treated paper cone with its dust cap removed and a 25.4 mm (1") voice coil, wound with copper wire on a high quality voice coil former, with neodymium magnets for high power handling and long-term reliability.

The high frequency transducer, which also uses neodymium magnets, shall be bolted through the rear of the magnet structure belonging to the low frequency transducer to form a co-axial drive unit. The sound will project through a machined waveguide that exits in the centre of the low frequency transducer coupling with its horn by using the 718 mm (28.3") baffle diameter of such horn to achieve greater SPL and pattern control on high frequencies.

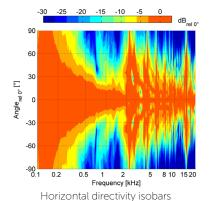
Performance specifications for a typical production unit shall be as follows: the usable on-axis bandwidth of 140 Hz to 20 kHz ( $\pm 3$  dB), with an average 40° directivity pattern in the vertical axis and 70° in the horizontal one (-6 dB down from on-axis level) from 1 kHz to 12 kHz; maximum SPL of 133 dB peak (127 dB continuous) measured at 1 m using IEC268-5 pink noise. Power handling at 500 W AES at a rated impedance of 8  $\Omega$ ; crossover point at 1.2 kHz passive. The system shall be powered by its own dedicated power amplification module with DSP management, with the wiring connection via one Neutrik speakONTM NL4 .

The enclosure shall be of a moulded fibreglass composite with a smooth cellulose finish in any RAL colour and an aesthetic design. It shall contain an adjustable tilt mount for rigging and external dimensions of (H) 415 mm x (W) 718.5 mm x (D) 660 mm (16.3" x 28.3" x 26"). Weight shall be 23.5 kg (51.8 lbs).

The loudspeaker shall be the Void Acoustics Air Vantage.



Frequency response (Anechoic measurements)



90 60 30 -30 -60 -90 0.1 0.2 0.5 1 2 5 810 1520 Frequency [kHz]

Vertical directivity isobars

